

WEBINAR

21 April 2021





WEIGHT INDICATORS



Innovation in Weighing





SUITABLE FOR ANY INDUSTRIAL PROCESS















WEIGHING SYSTEMS

- Versatility
- Certifications
- IP protection



APPLICATIONS

- Weight visualization
- Batching
- Weighbridge



STRATEGY

Standard user interface



WEIGHING SYSTEMS



Simple weighing




Filling systems



Discharging systems



Testing equipment



Lifting systems




On board weighing



Vehicle weighing



Industrial scales





2

3



5



7

8

CERTIFICATIONS

LEGAL FOR TRADE



HAZARDOUS AREA



OTHERS



WORK IN PROGRESS





LEGAL FOR TRADE



European Union

OIML-R76 NAWI OIML-R61 (MID)



Russian Federation





Australian & New Zealand standards



U. S. + Canada standards

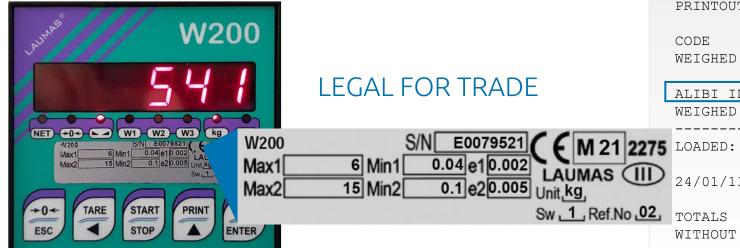








INTERNAL USE



24/01/13 PRINTOUT NUMBER CODE

WEIGHED VALUE 1 15000 kg

ALIBI ID 11 WEIGHED VALUE 2 18000 kg

3000 kg

24/01/13 10:15:20

WITHOUT LEGAL VALUE

LOADED: 30000 kg WEIGHING FROM 24/01/13 09:00:20

22000 kg UNLOADED:



HAZARDOUS AREA



European Union

Directive 2014/34/EU - ATEX; zone 0-1-2 gas; zone 20-21-22 dust



IECEx CoC Certificate IEC 60079-0, 60079-11, 60079-31, 60079-15; zone 0-1-2 gas; zone 20-21-22 dust



Eurasian Custom Union

TR CU 012

Example





WDESK -L/-R/-G



"X" rear version



Example

WINOX -L/-R/-G/-2G



"X" rear version



W200BOX



ADPEW200





OTHERS



Eurasian Custom Union

Electromagnetic compatibility



U. S. + Canada Standards

Low voltage devices



3A Sanitary Certification

Food and Pharmaceutical environment

(E

European Union

UK CA

United Kingdom

Electromagnetic compatibility



WORK IN PROGRESS













COMMON TECHNICAL FEATURES





























SOFTWARE COMMON FEATURES

OPERATIONAL SOFTWARE







OPERATIONAL SOFTWARE

Theoretical calibration

9 levels digital filter selection

Auto-zero and zero-track feature

Testing mode: mV verification

Linearization up to 8 points



Multi-functional serial ports



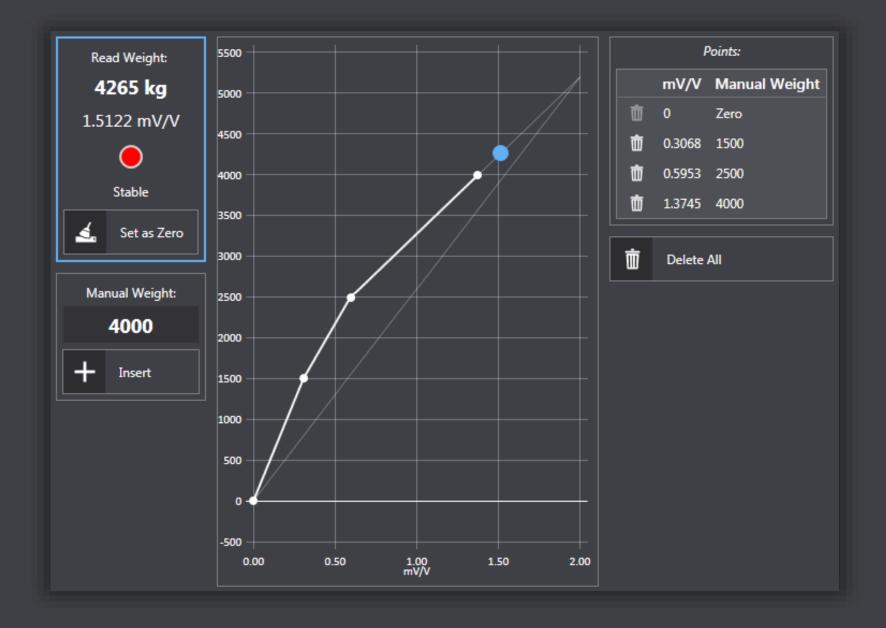
Connection to multichannel weight transmitters





Linearization up to 8 points








Multi-functional serial ports







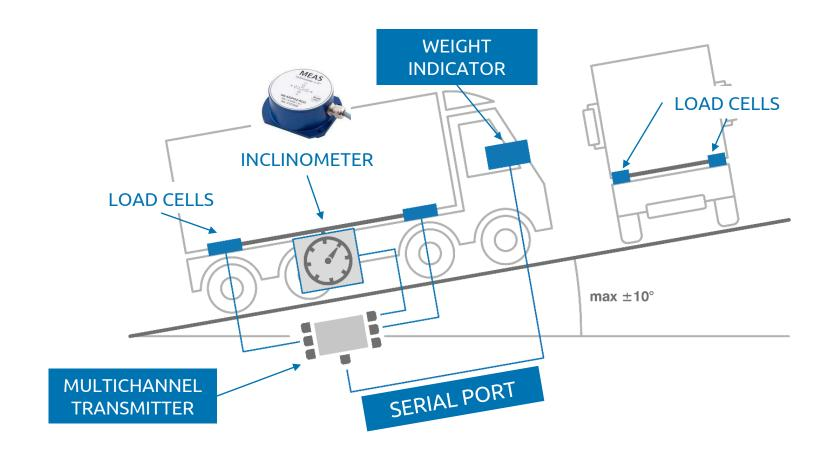
Connection to multichannel weight transmitters







INCLINOMETER FUNCTION





- Upload/unload calibrations and settings
- Setting profiles per customers



LAUMAS.COM







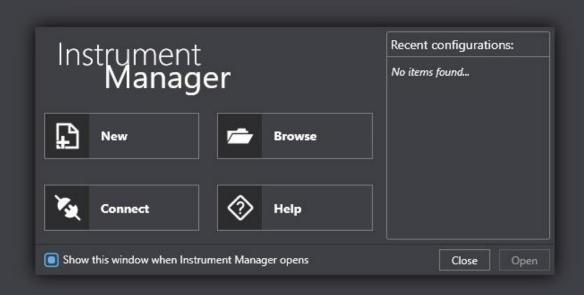










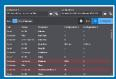


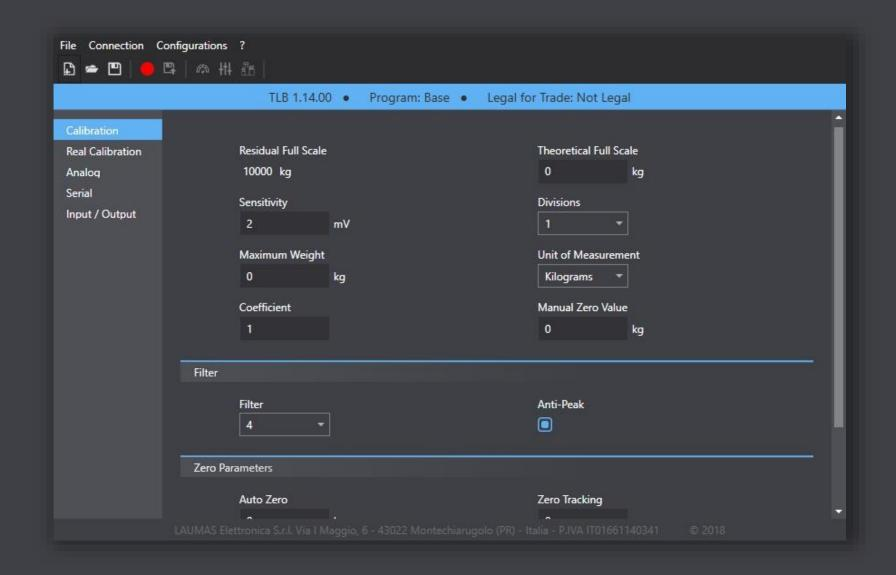












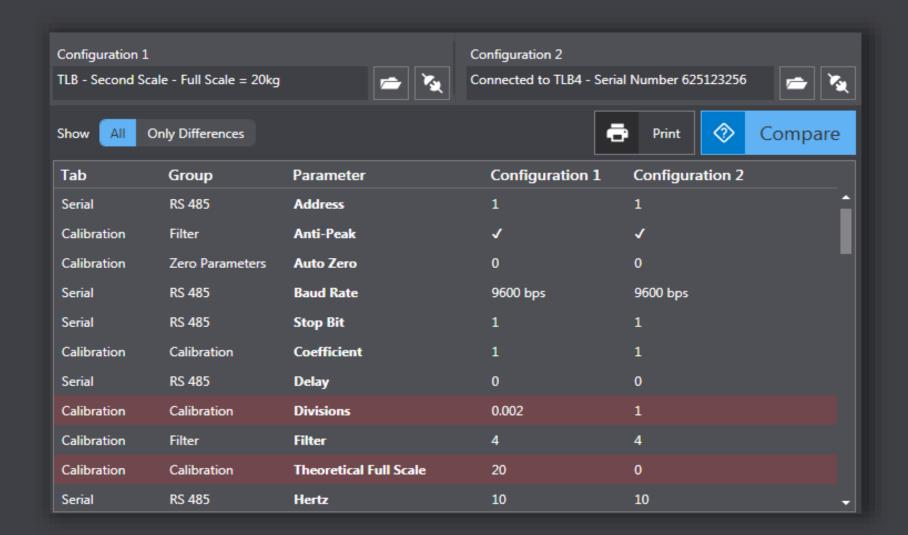














MAIN FEATURES OVERVIEW



















EXPLOSION PROOF



FIELDBUSES



STANDARD OR **OPTIONAL** FEATURES (see the Datasheet for each Weight Indicator model)



MOUNTING SOLUTIONS

FRONT PANEL

DESK

WALL&COLUMN









MOUNTING SOLUTIONS

FRONT PANEL

DESK

WALL&COLUMN









MOUNTING SOLUTIONS

FRONT PANEL

DESK

WALL&COLUMN















EXPLOSION PROOF









FIELDBUSES











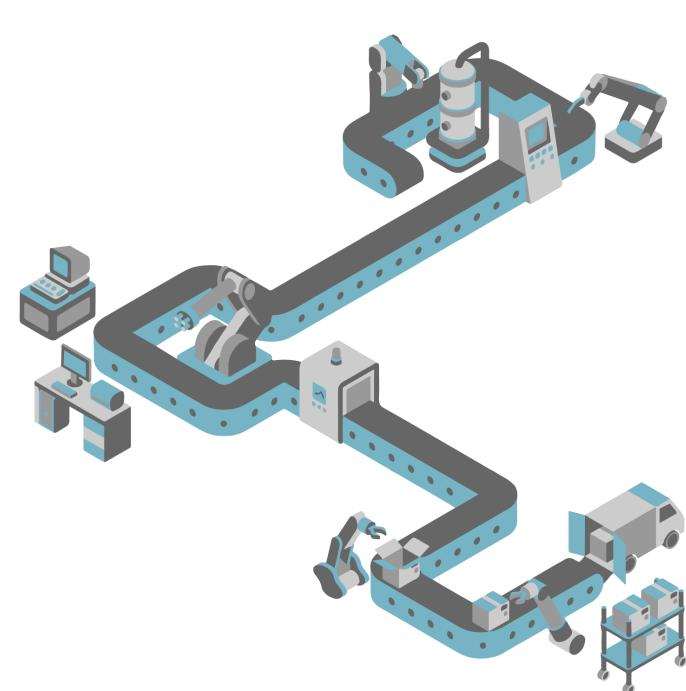








ANALOG OUTPUT





W SERIES SOFTWARE

2

3

4

5

6

7

(8)

BASE

 \bigcirc

BATCHING

MONOPRODUCTS MULTIPRODUCTS



MULTI SOFTWARE





BASE

- Multi-functional relay outputs:
 - setpoints
 - o stable weight
- E/EC (12 groups 5 setpoints)
- Coefficient
- Peak tracking (material break point)
- Semi-automatic and pre-set tare





BATCHING COMMON FEATURES

- 99 settable formulas
- E/EC (first 12 formulas)
- 2-speed batching: coarse fine
- Fall and tolerance value management for each formula
- Batching resume after a blackout (automatic or manual mode)
- Many different alarms to detect any malfunctioning

LOAD 3/6/14 UNLOAD

SPECIFIC FEATURES





LOAD - 3/6/14 PRODUCTS

- End of cycle contact
- Automatic tare management

UNLOAD

- End of cycle contact
- Semi automatic tare
- Automatic reload of the silo/tank/hopper
- Setting minimum and maximum values





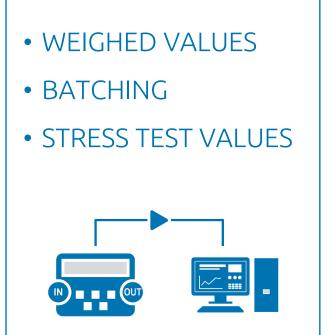
MULTI-SOFTWARE

- All softwares included and selectable
- Suitable for stocking





DATA RECORDING













Data storage PC- software

INCLUDED





OPZWDATIPC

.......................

- RS232
- RS485

OPZWUSB

- USB key
- Stress test mode

BASE software

- Weight, date and time
- ID number
- Coefficient (unit of measure)
- Peak

BATCHING software

 Complete batching details including date and time





- Alibi memory
- Data printing



REGISTRATION METHODS

- Print button
- Close an input
- Built-in timer: recording a weight curve
- Setpoint: when the weight exceeds a certain threshold or returns below the threshold
- Stable weight value
- Automatic for Batching software



PROG-DB Data storage PC- software

- Recognition of new instruments
- Customization of a specific instrument with name and notes
- Display of single instrument data
- Research of data on all the instruments
- Filters
- Export to CSV data files and printing of the collected data
- G/2G Weight Indicators: product and batch name recording



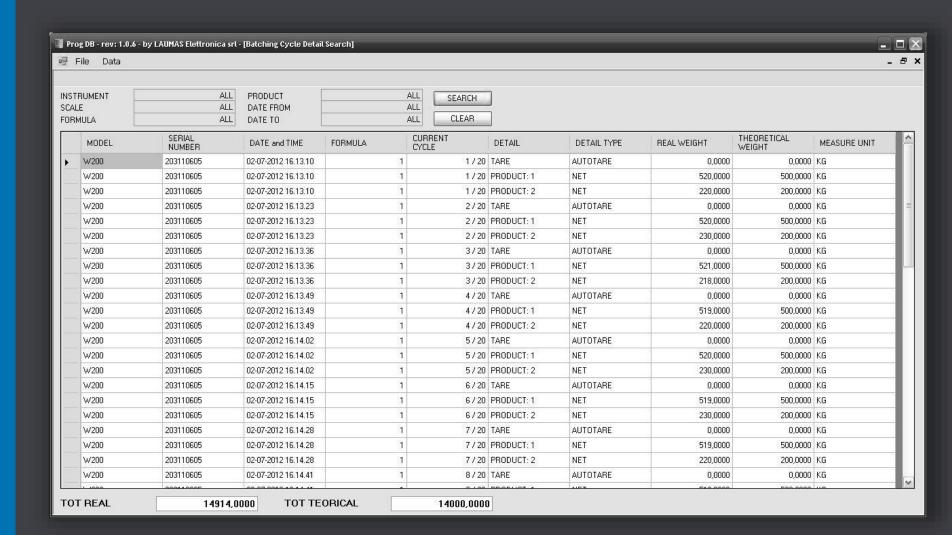




PROG-DB Data storage PC- software







OVERVIEW







WLIGHT THE SIMPLEST ONE



- Ideal for simple scales
- 1xRS232
- Scale linearization up to 5 points
- No relay outputs nor logic inputs
- Installation: desk, wall, column











W100 THE MOST POPULAR

- BASE software
- Front panel mounting → IP65 gasket
- Analog output









W200





- BASE and BATCHING software
- Front panel mounting → IP65 gasket
- Analog output and fieldbus
- OPZWDATIPC OPZWUSB













W200BOX

- BASE and BATCHING software
- Wall mounting
- Analog output and fieldbus
- EX zone 2-22 approved
- OPZWDATIPC



















WDOS

- Red LED + Backlit LCD graphic display
- BASE and BATCHING software
- Language selection
- Front panel mounting → IP65 gasket
- Analog output and fieldbus
- OPZWDATIPC OPZWUSB
- Product and plant name
- Simultaneous Net & Gross display
- Synoptic information for batching system









ADPEW200

- ADPE box approved for EX zone 1-21
- Integrated Zener barriers
- BASE and BATCHING software
- Analog output and fieldbus
- OPZWDATIPC











WLIGHT W100 W200 ADPE

Compare



CERTIFICATIONS

	OIML R76	c 71 0° us	EAC	* NMI TRADE APPROVED	©	(Ex)	IECE x	EHL Ex
0000	✓	✓	√	-	-	-	_	-
58080 • *** • *** • *** • ***	✓	√	√	√	√	-	_	-
W200	✓	√	√	√	√	-	_	-
	✓	√	√	√	√	√	√	✓
WDOS GO	✓	√	√	√	√	-	-	-
W350	✓	✓	√	✓	✓	✓	✓	✓



WLIGHT W100 W200 ADPE

Compare

WDESK WINOX WTAB



FIELDBUSES





Modbus-RTU



Modbus-RTU































WDESK WINOX WTAB

MAIN DIFFERENCE BASE+BATCHING +DATABASE +STOCKS + PREPACKAGES

WEIGHBRIDGE

BASE+BATCHING





























BASE



















-L

-R

-G

-2G

-BL

-BR

-BGE



COMMON FEATURES



ADVANCED FEATURES



Same W200 indicator's functions



COMMON FEATURES

INSTALLATION

REAR PANEL

WiFi

CERTIFICATIONS

FIELDBUSES

DESK



WALL





COLUMN



FRONT PANEL





COMMON FEATURES

INSTALLATION

REAR PANEL

WiFi

CERTIFICATIONS

FIELDBUSES

P version



Q version



D version



X version



















COMMON FEATURES

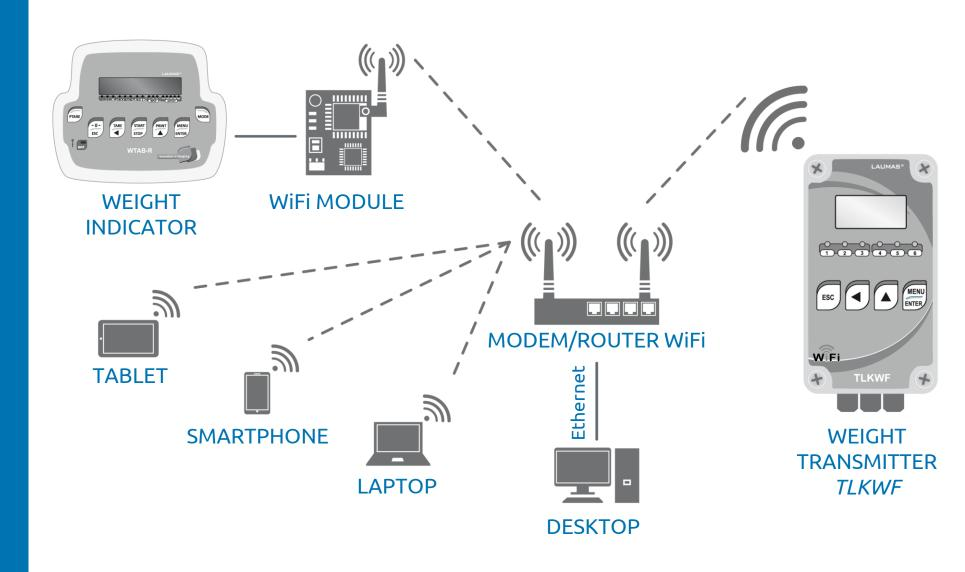
INSTALLATION

REAR PANEL

WiFi

CERTIFICATIONS

FIELDBUSES





SERIES

96 128.

302.15

COMMON FEATURES

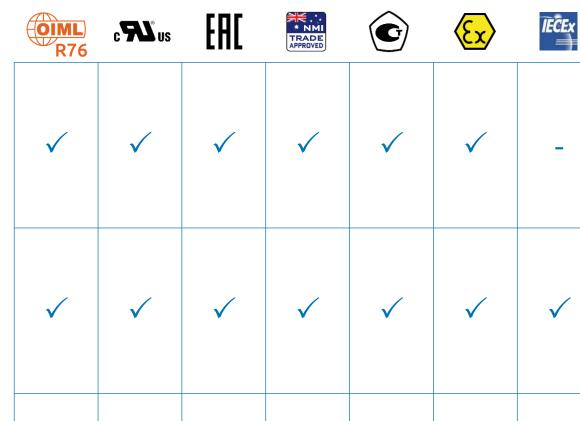
INSTALLATION

REAR PANEL

WiFi

CERTIFICATIONS

FIELDBUSES



EHE Ex



COMMON FEATURES

INSTALLATION

REAR PANEL

WiFi

CERTIFICATIONS

FIELDBUSES











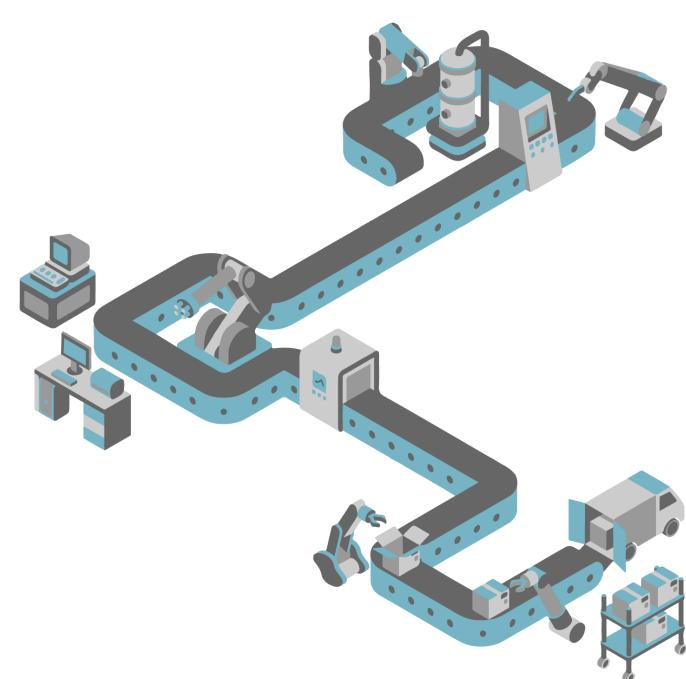




ETHERNET TCP/IP



ANALOG OUTPUT





-G / -2G

ADVANCED FEATURES

- Alphanumerical keyboard
- Multi-language
- 99-item database
- OPZWUSB → barcode reader + external keyboard
- External printer
- Statistical control of prepackages (OIML R87)

WEIGHBRIDGE







CONNECTIONS

MAIN FEATURES

COMMON FEATURES

REAR PANEL

-BGE

PROG-WBRIDGE

UPCOMING



1x RS-232
2x RS-485
4x outputs
2x inputs

-BGE ••••

2x RS-232
2x RS-485
5x outputs
3x inputs
1x Ethernet TCP/IP port
2x USB port



CONNECTIONS

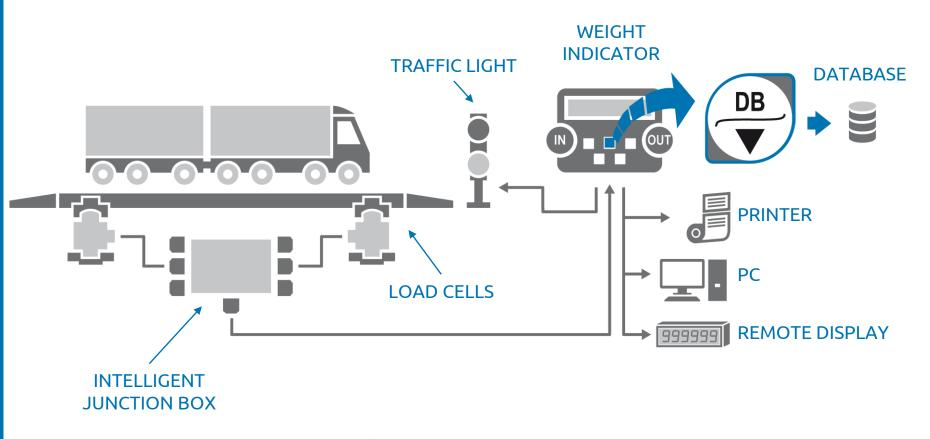
MAIN FEATURES

COMMON FEATURES

REAR PANEL

-BGE

PROG-WBRIDGE







CONNECTIONS

MAIN FEATURES

COMMON FEATURES

REAR PANEL

-BGE

PROG-WBRIDGE

- Double, single and multiple weighing: entry and/or exit, with trailer and multi-compartment trucks
- Open input weighings archive (max 254)
- Database for weighing data management
- Alibi memory to save weighing data
- Traffic light management via relay outputs
- Totals management (loaded and unloaded products)
- External printers
- Customizable printouts



CONNECTIONS

MAIN FEATURES

COMMON FEATURES

REAR PANEL

-BGE

PROG-WBRIDGE



























CONNECTIONS

MAIN FEATURES

COMMON FEATURES

REAR PANEL

-BGE

PROG-WBRIDGE

- 500 vehicles (license plates, preset tares)
- Products: stocks and names database
- Customers ID
- Operators
- Open weighings
- Multi-language
- Barcode printing (open weighing ID)
- Remote display with traffic light function →RIP6100IP65
- Data transfer to USB pen drive
- TCP/IP port



CONNECTIONS

MAIN FEATURES

COMMON FEATURES

REAR PANEL

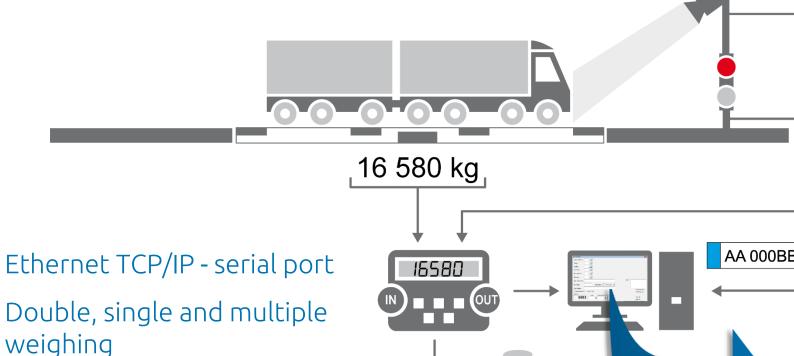
-BGE

PROG-WBRIDGE

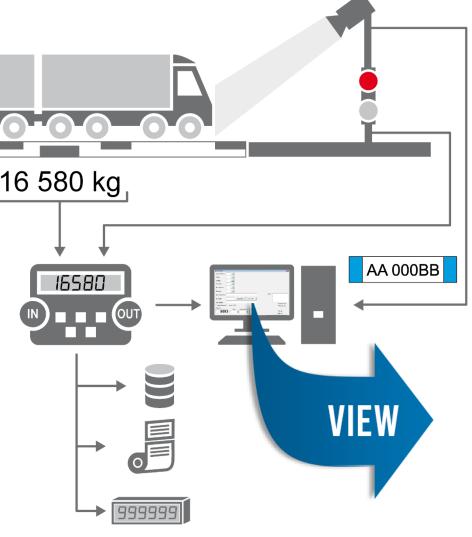
UPCOMING

Management software

Weighbridge system / Weight indicator / CLM8



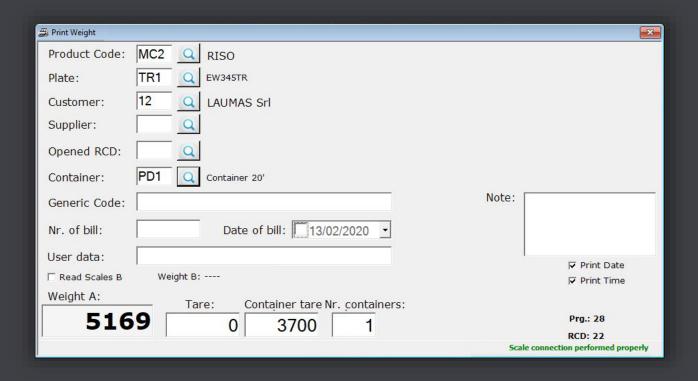
- Second scale connection
- 2x IP cameras connection





PROG-WBRIDGEPC- software





- Multiple weighbridge management with common database
- Data backup on Alibi memory (approved devices)
- Printout adjustment (by Crystal Report software)



CONNECTIONS

MAIN FEATURES

COMMON FEATURES

REAR PANEL

-BGE

PROG-WBRIDGE

UPCOMING

Upcoming Developments

- Easier display reading
- Data base access shortcut
- Barcode to link plate number/product/customer/operator
- New connection to digital column load cells



All this in the next dedicated webinar!

STAY TUNED



www.laumas.com



sales@laumas.it

Send us an e-mail to request the **participation certificate** or further information



Webinar & Tutorials

The archive of **Webinars** and video **Tutorials** for a **comprehensive training**

#LAUMASKnowHow



Webinar Calendar

Check the program of the **next online courses** and choose the
one that suits you best

Thanks for your attention!